

For numbered affiliations see end of article

Correspondence: B Rochwerg, 711 Concession St, Hamilton, Ontario, Canada L8V 1C3 rochwerg@mcmaster.ca

Cite this as: BMJ 2020;370:m2924 http://dx.doi.org/10.1136/bmj.m2924 Published: 31 July 2020

RAPID RECOMMENDATIONS

Remdesivir for severe covid-19: a clinical practice guideline

Bram Rochwerg, ^{1,2} Arnav Agarwal, ^{1,3} Linan Zeng, ^{1,4} Yee-Sin Leo, ⁵ John Adabie Appiah, ⁶ Thomas Agoritsas, ^{1,7} Jessica Bartoszko, ^{1,*} Romina Brignardello-Petersen, ^{1,*} Begum Ergan, ⁸ Long Ge, ¹ ^{,9,10,*} Heike Geduld, ¹¹ Hayley B Gershengorn, ^{12,13} Hela Manai, ¹⁴ Minhua Huang, ¹⁵ François Lamontagne, ¹⁶ Seema Kanda, ¹⁷ Leticia Kawano-Dourado, ^{18, 19} Linda Kurian, ²⁰ Arthur Kwizera, ²¹ Srinivas Murthy, ^{22,†} Nida Qadir, ²³ Reed Siemieniuk, ¹ Maria Asuncion Silvestre, ^{24, 25} Per Olav Vandvik, ²⁶ Zhikang Ye, ⁷ Dena Zeraatkar, ^{1,*} Gordon Guyatt^{1,12,†}

ABSTRACT

CLINICAL QUESTION

What is the role of remdesivir in the treatment of severe covid-19? This guideline was triggered by the ACTT-1 trial published in the New England Journal of Medicine on 22 May 2020.

CURRENT PRACTICE

Remdesivir has received worldwide attention as a potentially effective treatment for severe covid-19. After rapid market approval in the US, remdesivir is already being used in clinical practice.

RECOMMENDATIONS

The guideline panel makes a weak recommendation for the use of remdesivir in severe covid-19 while recommending continuation of active enrolment of patients into ongoing randomised controlled trials examining remdesivir.

HOW THIS GUIDELINE WAS CREATED

An international panel of patients, clinicians, and methodologists produced these recommendations in adherence with standards for trustworthy guidelines using the GRADE approach. The recommendations are based on a linked systematic review and network meta-analysis. The panel considered an individual patient perspective and allowed contextual factors (such as resources) to be taken into account for countries and healthcare systems.

THE EVIDENCE

The linked systematic review (published 31 Jul 2020) identified two randomised trials with 1300 participants, showing low certainty evidence that

remdesivir may be effective in reducing time to clinical improvement and may decrease mortality in patients with severe covid-19. Remdesivir probably has no important effect on need for invasive mechanical ventilation. Remdesivir may have little or no effect on hospital length of stay.

UNDERSTANDING THE RECOMMENDATION

Most patients with severe covid-19 would likely choose treatment with remdesivir given the potential reduction in time to clinical improvement. However, given the low certainty evidence for critical outcomes and the fact that different perspectives, values, and preferences may alter decisions regarding remdesivir, the panel issued a weak recommendation with strong support for continued recruitment in randomised trials.

As of July 2020, more than 15 million people worldwide have been infected with severe acute respiratory syndrome coronavirus 2 (SARS-CoV-2), and covid-19 has led to more than 600 000 deaths.¹ No specific therapeutic agent had demonstrated efficacy in treating patients with covid-19 until recently. This is reflected in multiple clinical practice guidelines that almost exclusively recommend supportive therapy alone, outside the context of a clinical trial.² ⁻⁴ Remdesivir is a novel monophosphoramidate adenosine analogue prodrug that impedes viral RNA synthesis and has in vitro antiviral activity against several viral agents.⁵ Two recently published clinical practice guidelines have addressed remdesivir, both with recommendations for administration (table 1).⁶⁷

Table 1 | Current guidelines on use of remdesivir for treating covid-19

Guideline	Recommendation			
US National Institutes of Health	Strong recommendation in favour of remdesivir for severe covid-19			
Up to Date	Weak recommendation in favour of remdesivir for severe covid-19			
Australian National Guidelines	Weak recommendation in favour of remdesivir for severe covid-19			

This clinical practice guideline was triggered by publication of the ACTT-1 randomised controlled trial

(RCT) of remdesivir in the New England Journal of Medicine on 22 May 2020, which reported a reduction

This BMJ Rapid Recommendation article is one of a series that provides clinicians with trustworthy recommendations for potentially practice changing evidence. BMJ Rapid Recommendations represent a collaborative effort between the MAGIC group (http://magicproject.org/) and The BMJ. A summary is offered here and the full version including decision aids is on the MAGICapp (https://app.magicapp.org), for all devices in multilayered formats. Those reading and using these recommendations should consider individual patient circumstances, and their values and preferences and may want to use consultation decision aids in MAGICapp to facilitate shared decision making with patients. We encourage adaptation and contextualisation of our recommendations to local or other contexts. Those considering use or adaptation of content may go to MAGICapp to link or extract its content or contact The BMJ for permission to reuse content in this article.

in time to recovery from severe covid-19 among those patients randomised to remdesivir compared with those randomised to placebo, but did not find important differences in mortality or need for ventilation.⁸

The covid-19 pandemic—which can also be characterised as an infodemic, given the explosion of research combined with misinformation and hoaxes-has demonstrated a need for trustworthy, accessible, and regularly updated guidance⁹ to place emerging findings into context and give clear recommendations for clinical practice. This guideline is based on a living network meta-analysis tracking the development of evidence from randomised controlled trials.¹⁰ This living review will continuously search for and rapidly incorporate new evidence into the network meta-analysis. As the living network meta-analysis is updated with new evidence about different treatments and patient populations, guidelines addressing other interventions, such as dexamethasone will follow. This BMJ Rapid Recommendation represents the first in a series of recommendations for the management of covid-19 (box 1). The main infographic provides an overview of the effects of remdesivir on severe covid-19.

Box 1: Linked resources in this BMJ Rapid Recommendations cluster

- Rochwerg B, Agarwal A, Zeng L, et al. Remdesivir for severe covid-19: a clinical practice guideline. BMJ 2020;370:m2924
- Summary of the results from the Rapid Recommendation process
- Siemieniuk RAC, Bartoszko JJ, Ge L, et al. Drug treatments for covid-19: living systematic review and network meta-analysis. *BMJ* 2020;370:m2980, doi:10.1136/bmj.m2980
 - Review and network meta-analysis of all available randomised trials that assessed drug treatments for covid-19
- MAGICapp (https://app.magicapp.org/#/guideline/j1W7rn)
 - Expanded version of the methods, processes, and results with multilayered recommendations, evidence summaries, and decision aids for use on all devices

Although the incremental value of the network meta-analysis over a simple direct comparison of remdesivir and control is at this point limited because the network is sparse, as new trials are reported its value will grow. The guideline was developed using the GRADE approach with the objective of providing clinicians, patients and other stakeholders with guidance for the use of remdesivir in patients with severe covid-19 (see box 2).

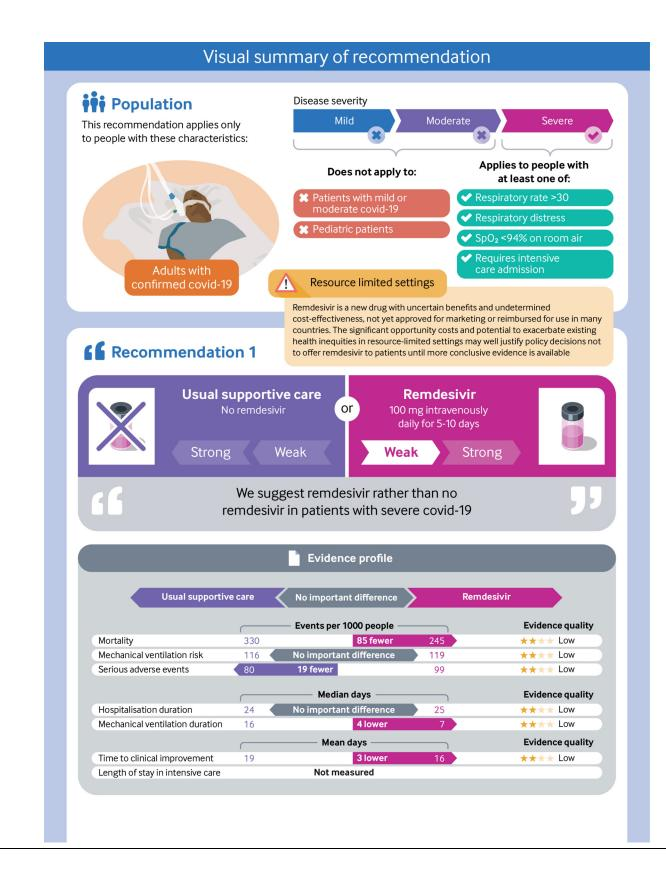
Box 2: How these recommendations were developed

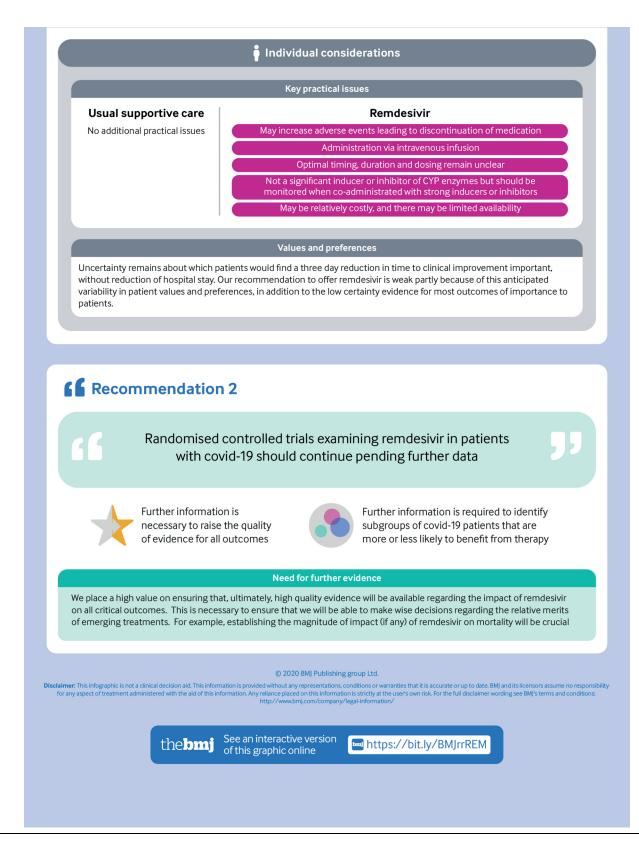
The covid-19 pandemic has demonstrated a need for trustworthy, accessible, and continually updated guidance. This has triggered the MAGIC Evidence Ecosystem Foundation to focus their *BMJ* Rapid Recommendations on covid-19, starting with treatments that hold the potential to change clinical practice, informed by a living systematic review and network meta-analysis. The recent publication of a randomised controlled trial comparing remdesivir with placebo in patients with covid-19 triggered this guideline.⁸ The Rapid Recommendations team

felt that the results of this study, interpreted in the context of existing evidence, might change practice.

Our international panel was selected to maximise multidisciplinary and regional representation—including covid-19 survivors, intensivists, internists, infectious disease specialists, public health specialists, family physicians, pharmacists, and methodologists (see appendix 2 on bmj.com for details). The panel decided on the scope of the recommendation and the outcomes that are most important to patients. The panel met to discuss the evidence and formulate a recommendation. No panel member had any relevant financial conflicts of interest; intellectual and professional conflicts were minimised and managed (see appendix 3 on bmj.com). The World Health Organization (WHO) advised in recruiting panel experts to ensure regional representation, gender balance, and appropriate technical expertise as well as patient representation, according to their criteria. This contribution reflects a plan from the WHO to use the MAGIC platform and *BMJ* Rapid Recommendations, among other sources, to inform their own covid-19 guidance.

The panel followed the *BMJ* Rapid Recommendations procedures for developing trustworthy guidelines^{9 12} with standards, methods, and processes as detailed in MAGICapp (https://app.magicapp.org). The panel applied the GRADE approach to critically appraise the evidence and create recommendations.¹³ The panel considered the balance of benefits, harms, and burdens of remdesivir, the quality of the evidence for each outcome, typical and expected variations in patient values and preferences, and acceptability.¹⁴ Recommendations can be strong or weak, for or against a course of action.





The evidence

To date, two RCTs have evaluated remdesivir versus placebo in severe covid-19 (fig 2).⁸ ¹¹ The study by Wang et al enrolled 237 patients in China, all with severe disease, of whom 16.1% were critically ill at baseline.¹¹ The ACTT-1 trial enrolled 1063 patients

across 13 countries including those in North America, Europe, and Asia.⁸ Most of these patients experienced severe disease, but the trial also included some (11.9%) with mild/moderate disease. Both trials evaluated remdesivir given intravenously at a dose of 100 mg per day for 10 days. Gilead Sciences, the manufacturer of remdesivir, provided the drug free for both trials and was involved in protocol

development in the ACTT trial. Patients in both trials were randomised approximately 9-11 days after initial symptom onset and were predominantly male (60-65%) with a mean age between 58 and 65 years old. These two trials together addressed the critical outcomes for treatment of covid-19 as defined by the panel, including mortality, mechanical ventilation, time to clinical improvement, duration of hospitalisation, and adverse events related to drug administration.

DATA SOURCES Use this information to gauge how similar your patients' conditions are to those of people studied in the trials



Fig 2 | Characteristics of patients and trials included in systematic review of effects of remdesivir for severe covid-19

We included data from both trials in the network meta-analysis¹⁰ to generate pooled estimates of effect (see main infographic for summary of findings). For outcomes in which the networks were too sparse to generate trustworthy effect estimates (need for and duration of mechanical ventilation, time to clinical improvement), we generated pooled estimates based on direct pairwise meta-analysis. We used the International Severe Acute Respiratory and Emerging Infections Consortium (ISARIC) dataset,¹⁵ prospectively collected data from over 15 000 hospitalised patients with covid-19 from 36 countries, to calculate the baseline risk for outcomes of mortality (33%) and mechanical ventilation (11.6%). The baseline risk from the ISARIC data was then used, along with the pooled relative risk from the network meta-analysis, to calculate the absolute effect estimates presented in our evidence summaries. We generated baseline risk for the other outcomes of interest based on the control arms of the two included trials.

Remdesivir may decrease mortality (network meta-analysis odds ratio 0.66 (95% confidence interval (CI) 0.40 to 1.14), absolute effect estimate 8.5% reduction (95% CI 16.5% reduction to 3.0% increase)), but this is based on low certainty evidence with very serious imprecision.

Remdesivir may reduce time to clinical improvement (mean difference 3.04 days fewer (0.89 to 5.19 days fewer), mean in supportive care group 19 days, mean in remdesivir group 16 days); this result also has low certainty due to imprecision and indirectness. Clinical improvement was measured using an ordinal scale, in which the importance of individual components varies (see appendix 1 on bmj.com for the ordinal scales and definitions for clinical improvement used by both studies). In general, both studies used similar definitions and ones that would probably be consistent with what patients or clinicians would expect (that is, no longer requiring life support, no longer requiring oxygen therapy, no longer requiring hospitalisation). However, we did still lower the certainty in this outcome for indirectness, as not all aspects of clinical improvement (such as symptom resolution and functional status) were considered. The panel concluded that a three day reduction in time to clinical improvement would likely be important to most individuals; however, as the clinical importance of the individual components of the scale vary, the overall interpretation of this outcome remains somewhat uncertain.^{16 17}

Remdesivir may have little to no effect on risk for mechanical ventilation (network meta-analysis odds ratio 1.03 (0.50 to 2.13), absolute effect estimate 0.3% more (5.4% fewer to 10.2% more), low certainty), or duration of hospitalisation (mean difference o days fewer (4 days fewer to 4 days more), low certainty). Decisions regarding discharge may not track closely with clinical improvement: Wang et al reported no difference in the duration of hospitalisation,¹¹ and the ACTT-1 trial did not report hospital duration.⁸

Remdesivir may increase the risk of serious adverse events leading to drug discontinuation (network meta-analysis odds ratio 1.26 (0.52 to 3.94), absolute effect estimate 1.9% more (3.7% fewer to 17.5% more), low certainty).

Wang et al¹¹ reported that those who received remdesivir within 10 days of symptom onset may have benefited most in terms of time to clinical improvement; however, the credibility of this subgroup hypothesis is low as this analysis was not pre-specified and chance can easily explain the apparent difference between subgroups. The ACTT trial suggested that those requiring mechanical ventilation may have benefited less from remdesivir.⁸ However, this subgroup analysis was also of low credibility given the hypothesised direction

of effect were not specified a priori; it was one of seven subgroup hypotheses examined in the trial (increasing the likelihood the findings were due to chance alone); and chance can easily explain the apparent difference between subgroups.

Understanding the recommendations

- *Recommendation No* 1—We suggest remdesivir rather than no remdesivir for the treatment of patients with severe covid-19 infection (weak recommendation).
 - The panel made its recommendation on the basis of the low certainty evidence of a modest reduction in time to clinical improvement and no effect on duration of hospitalisation. We made this recommendation despite an uncertain impact on survival. Following GRADE (Grading of Recommendations Assessment, Development and Evaluation) guidance, a weak recommendation implies that most patients with severe covid-19 infection would choose to take remdesivir; a minority will, depending on individual shared decision making, decline. The panel was reassured that the risk for adverse effects with remdesivir seems minimal (4 out of 1063 patients randomised in the ACTT trial, 2 in each group, had severe adverse events judged to be secondary to remdesivir or placebo), although a full safety analysis will require documentation of adverse effects in much larger numbers of patients.¹⁸ Potential adverse events associated with remdesivir include hyperglycaemia, liver dysfunction, and renal failure. Administration of remdesivir should always be in addition to, and not instead of, routine supportive therapy.
- *Recommendation No* 2—Randomised controlled trials examining remdesivir in patients with covid-19 should continue.
 - Although the panel made a weak recommendation for remdesivir, uncertainty regarding any mortality benefit, possible reduction in hospitalisation, and the magnitude of any benefit in time to clinical improvement can only be resolved by continuing enrolment in RCTs examining remdesivir in comparison with placebo or usual care for patients with severe covid-19 (See box 3). Clarification of the benefits and harms of remdesivir is even more important in economically constrained hospital systems.

Box 3: Future research priorities

Key research questions to inform decision makers and future guidelines are:

- Low certainty evidence suggests 10 days of remdesivir treatment may improve time to clinical improvement. Larger scale RCTs must clarify effects on time to clinical improvement and further evaluate the safety of remdesivir and its effects on other patient-important outcomes such as mortality, need for invasive mechanical ventilation, duration of hospitalisation, and quality of life
- If remdesivir is to be used in patients with severe covid-19, what is the optimal dose, time of starting treatment, and duration of therapy? Is it best given alone or in combination with other interventions?
- Are there specific subgroups of patients most likely to receive benefit with remdesivir therapy?

Who does it apply to?

Recommendation 1 applies to all adult patients with severe confirmed covid-19. As criteria for hospitalisation vary among jurisdictions, we anchored our definition of severe infection to the initial WHO criteria, which specifies one or more of respiratory rate >30 breaths per minute, respiratory distress, or SpO2 <94% on room air.¹⁹ In most treatment centres, need for hospitalisation or oxygen therapy are reasonable surrogates for severe covid-19. However, as some centres have admitted less sick patients with covid-19 (even those not requiring oxygen therapy) or don't have the ability to provide oxygen therapy, the panel was more comfortable using objective clinical criteria in order to maximise applicability.

The panel's plan to address several subgroups—including (*a*) critically ill versus non-critically ill, (*b*) early initiation of remdesivir versus later initiation, and (*c*) patients with evidence of pneumonia not requiring oxygen versus those requiring supplemental oxygen—proved unfeasible because of lack of informative data. The subgroup findings from the two trials were deemed of very low credibility, and the panel based recommendations on the entire population with severe covid-19.

Values and preferences

We did not perform a systematic review of patient values and preferences for this guideline and therefore views expressed are those of the panel members, which included covid-19 survivors and patient partners. As with other Rapid Recommendations, the panel took an individual patient perspective to values and preferences. The panel felt that uncertainty remains regarding the extent to which patients would find a three day reduction in time to clinical improvement, in the absence of reduction in hospital stay, important. This anticipated variability in patients' values and preferences, combined with the low certainty evidence for most outcomes, resulted in a weak recommendation to offer remdesivir to patients.

Resource considerations

The panel also considered the impact of resource allocation in economically constrained health systems when generating this recommendation, a perspective in which widespread provision of novel therapies for covid-19 may require higher quality evidence of important benefits. Resource constrained environments exist in low and middle income countries, as well as, to varying degrees, in high income countries. In such environments, opportunity costs—that is, drawing resources away from alternative, perhaps more worthwhile, expenditures—become a particularly salient concern. This is especially relevant in covid-19, as even centres in high resource settings may experience resource constraints with diversion of time, funds, attention, and workforce during a pandemic surge.

Guidance for remdesivir also has implications for priority setting in health systems with limited resources, as the opportunity cost of remdesivir may be associated with exacerbation of health inequities. Under these circumstances, widespread use may indeed be unwise. Some on the panel were sufficiently worried about this contribution to health inequities, an issue magnified by the covid-19 pandemic, as to consider only recommending remdesivir in the context of clinical trials. Ultimately, however, the panel achieved consensus regarding a weak recommendation in favour.

Practicalities

Some practicalities in the administration of remdesivir may limit its use. To date, it can only be administered intravenously, and it is relatively costly with, at least for now, limited availability. Remdesivir is contraindicated in patients with liver dysfunction (alanine aminotransferase >5 × normal at baseline) or renal dysfunction (Estimated glomerular filtration rate <30 mL/minute). See fig 3 for other issues related to practicalities.

PRACTICAL ISSUES

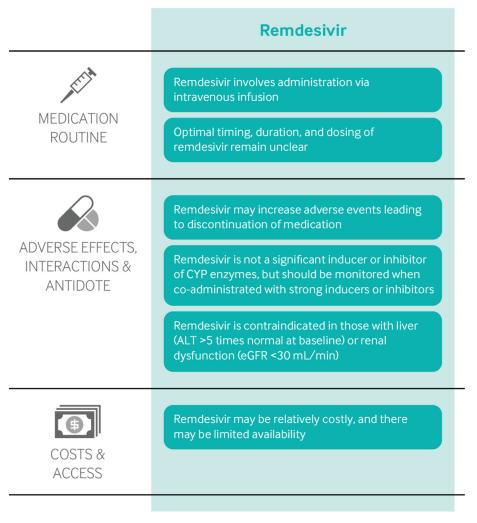


Fig 3 | Practical issues about use of remdesivir for patients with severe covid-19

Ongoing uncertainty

Important uncertainties remain, including:

- The impact of remdesivir on mortality
- The effect of remdesivir on time to clinical improvement, duration of hospitalisation, and long term morbidity
- The effect of remdesivir in combination with other agents
- The optimal timing of drug initiation, dose, and duration of remdesivir. A recently completed RCT compared a 10 day course versus a five day course of remdesivir and found no difference in patient-important outcomes,²⁰ but the trial had important methodological limitations
- Whether there are specific subgroups of patients with covid-19 who may benefit more or less from remdesivir
- Generalisability of study results to other regions and populations
- The long term safety of remdesivir

• The impact of remdesivir on patient-reported outcomes such as symptom burden.

We anticipate more evidence on the effect of remdesivir from RCTs and on long term safety from observational studies with sufficient length of follow-up (see table of ongoing trials in appendix 4 on bmj.com).^{21 22} The largest ongoing trials examining remdesivir include WHO SOLIDARITY, DISCOVERY (NCT04315948), and SIMPLE (NCT04292899). The living network meta-analysis associated with this guideline¹⁰ will incorporate new data as the evidence base increases and allow for analysis of many different interventions within the same analytic model.

Updates to this article

Table 2 shows evidence that has emerged since the publication of this article, informed by our living systematic review and network meta-analysis. As new evidence is published, the *BMJ* Rapid Recommendations collaboration will assess the new evidence and make a judgment on the extent that it is expected to alter the recommendation. Updated recommendations will appear in The BMJ and in MAGICapp subsequently.

Table 2 New evidence which has emerged after initial publication							
Date	New evidence	Citation		Findings	Implications for recommendation(s)		
here are currently no updates to the article.							
How patients were involved in the cr	eation of this article	22		e University of Dritich Colu	mbia Vanaauwar Dritish Calumbia		
The Rapid Recommendation panel in experienced covid-19.	cluded two patients who	have 23	Canada 3		nbia, Vancouver, British Columbia,		
UTHOR AFFILIATIONS			University of Califo	nary and Critical Care Medic ornia Los Angeles, Los Ange	ine, David Geffen School of Medici Ies, California, USA		
Department of Health Research Methods, Hamilton, Ontario, Canada	Evidence and Impact, McMas	ter University,	 ²⁴ Kalusugan ng Mag-Ina (Health of Mother and Child), Inc., Quezon City, Philippines ²⁵ Asia-Pacific Center for Evidence-Based Healthcare, Manila, Philippines ²⁶ Department of Health Economics and Health Management, Institute for Health and Child Philippines 				
Department of Medicine, McMaster Unive	ersity, Hamilton, Ontario Cana	da 26					
Department of Medicine, University of To	ronto, Toronto, Ontario, Cana	da		of Oslo, Oslo, Norway	management, institute for fiedliffe		
Pharmacy Department-Evidence-Based P	Pharmacy Department-Evidence-Based Pharmacy Center, West China Second University Hospital, Sichuan University, Chengdu, China		Not panel membe	r, systematic review team a	nd resource for guideline panel		
University Hospital, Sichuan University, C			Not panel membe	r, resource for methodology	and content support		
National Center for Infectious Diseases, S	ingapore				onferences or email discussions and m rignardello-Petersen, L Ge, and D Zeraa		
Kwame Nkrumah University of Science &	Technology, Kumasi, Ghana	prov	vided systematic revie		Jeline panel; S Murthy and G Guyatt, pro		
Division of General Internal Medicine & Di Hospitals of Geneva, Geneva, Switzerland		y, University Con form	Competing interests: All authors have completed the BMJ Rapid Recommendations interests disclo form, and a detailed description of all disclosures is reported in appendix 3 on bmj.com. As with a BMJ Rapid Recommendations, the executive team and <i>The BMJ</i> judged that no panel member had financial conflict of interest. Professional and academic interests are minimised as much as possi while maintaining necessary expertise on the panel to make fully informed decisions. Provenance and peer review: Commissioned; externally peer reviewed. We thank Brittany Maguire, Philippe Guerin and Sumayyah Rashan for providing up to date remde data from the Infectious Diseases Data Observatory (IDDO) living systematic review for covid-19 cli trial registration (https://www.iddo.org/research-themes/covid-19/live-systematic-clinical-trial-revi				
Department of Pulmonary and Critical Care Izmir, Turkey	e, Dokuz Eylul University, Schoo	ol of Medicine, fina					
Evidence Based Social Science Research University, Lanzhou, China	Centre, School of Public Healt						
^D Department of Social Medicine and Healtl Lanzhou University, Lanzhou, China	h Management, School of Pul	lic Health data					
1 Division of Emergency Medicine, Faculty of	Medicine and Health Sciences	, Stellenbosch 2		,	20. https://coronavirus.jhu.edu/map.ht Sepsis Campaign: guidelines on the		
University, Cape Town, South Africa			management of critically ill adults with coronavirus disease 2019 (COVID-19). <i>Crit Care M</i> 2020;48:e440-69. doi: 10.1097/CCM.0000000000004363 pmid: 32224769				
Division of Pulmonary, Critical Care and S University of Miami, Miami, Florida, USA	leep Medicine, Miller School o	of Medicine, 3	disease 2019: an ev	Wang Y, etal. Treatment of patie vidence-based guideline. <i>CMAJ</i> 2 00648 pmid: 32350002	ents with nonsevere and severe corona 2020;192:E536-45.		
³ Division of Critical Care Medicine, Albert E York, USA	instein College of Medicine, E	Bronx, New ⁴	the treatment and r	RL, Shumaker AH, etal. Infectiol nanagement of patients with C(a478 pmid: 32338708	is Diseases Society of America Guidelin DVID-19. <i>Clin Infect Dis</i> 2020;.		
⁴ Emergency Medical Services, Faculty of N	Nedicine, Tunis, Tunisia	5					
5 Guangdong Kuaiwen Information Technolo	ogy Co. LTD, Guangzhou, Guai	ngdong, China 6	doi: 10.3389/fmicb.2020.01105 pmid: 32595613				
⁵ Department of Medicine, Centre de reche Quebec, Canada	rche du CHU de Sherbrooke,		https://www.uptodate.com/contents/coronavirus-disease-2019-covid-19-management-in talized-adults.				
7 McMaster University (alumnus)		8	mentguidelines.nih.	gov/whats-new/.			
¹⁸ Pulmonary Division, Heart Institute (InCor)- HCFMUSP, Mea Sao Paulo, São Paulo, Brazil)- HCFMUSP. Medical School	Linivorcity of	report. N Engl J Med	/ 2020; doi: 10.1056/NEJMoa20			
	, ,		Rapid Recommenda	ations. <i>BMJ</i> 2016;354:i5191. doi:	H, Brandt L, Vandvik PO. Introduction t 10.1136/bmj.i5191 pmid: 27680768		
9 Research Institute, Hospital do Coração (I	HCor), São Paulo, Brazil	10		rtoszko JJ, Ge L, etal. Drug treat analysis. <i>BMJ</i> 2020;370:m2980	ments for covid-19: living systematic re), doi: 10.1136/bmj.m2980		
o Division of Hospital Medicine, Donald and Hofstra/Northwell, Hempstead, New York		11 edicine at	¹¹ Wang Y, Zhang D, Du G, etal. Remdesivir in adults with severe COVID-19: a randomised, double-blind, placebo-controlled, multicentre trial. <i>Lancet</i> 2020;395:1569-78. doi: 10.1016/S0140-6736(20)31022-9 pmid: 32423584				
²¹ Department of Anaesthesia and Critical C University, Kampala, Uganda		es, Makerere 13	Vandvik PO, Otto CM, Siemieniuk RA, etal. Transcatheter or surgical aortic valve replacemer for patients with severe, symptomatic, aortic stenosis at low to intermediate surgical risk: a clin practice guideline. <i>BNJ</i> 2016;354:i5085. doi: 10.1136/bmj.i5085 pmid: 27680583				

doi: 10.1136/bmj.39489.470347.AD pmid: 18436948

BMJ: first published as 10.1136/bmj.m2924 on 30 July 2020. Downloaded from http://www.bmj.com/ on 3 October 2020 by Richard Alan Pearson. Protected by copyright.

- 14 Andrews JC, Schünemann HJ, Oxman AD, etal. GRADE guidelines: 15. Going from evidence to recommendation-determinants of a recommendation's direction and strength. J Clin Epidemiol 2013;66:726-35. doi: 10.1016/j.jclinepi.2013.02.003 pmid: 23570745
- ¹⁵ Docherty AB, Harrison EM, Green CA, etallSARIC4C investigators. Features of 20 133 UK patients in hospital with covid-19 using the ISARIC WHO Clinical Characterisation Protocol: prospective observational cohort study. *BMJ* 2020;369:m1985. doi: 10.1136/bmj.m1985 pmid: 32444460
- ¹⁶ Freemantle N, Calvert M, Wood J, Eastaugh J, Griffin C. Composite outcomes in randomized trials: greater precision but with greater uncertainty?/*AMA* 2003;289:2554-9. doi: 10.1001/jama.289.19.2554 pmid: 12759327
- 17 Ferreira-González I, Busse JW, Heels-Ansdell D, etal. Problems with use of composite end points in cardiovascular trials: systematic review of randomised controlled trials. *BMJ* 2007;334:786. doi: 10.1136/bmj.39136.682083.AE pmid: 17403713
- ¹⁸ Pitrou I, Boutron I, Ahmad N, Ravaud P. Reporting of safety results in published reports of randomized controlled trials. *Arch Intern Med* 2009;169:1756-61. doi: 10.1001/archinternmed.2009.306 pmid: 19858432
- 19 World Health Organization. Clinical management of COVID-19: interim guidance. 2020. https://www.who.int/publications/i/item/clinical-management-of-covid-19.
- 20 Goldman JD, Lye DCB, Hui DS, etalGS-US-540-5773 Investigators. Remdesivir for 5 or 10 days in patients with severe Covid-19. N Engl J Med 2020; doi: 10.1056/NEJMoa2015301 pmid: 32459919
- 21 Maguire BJ, Guérin PJ. A living systematic review protocol for COVID-19 clinical trial registrations. Wellcome Open Res 2020;5:60. doi: 10.12688/wellcomeopenres.15821.1 pmid: 32292826
- 22 Infectious Diseases Data Observatory. Living systematic review COVID-19. 2020. https://www.iddo.org/research-themes/covid-19/live-systematic-clinical-trial-review.

This article is made freely available for use in accordance with BMJ's website terms and conditions for the duration of the covid-19 pandemic or until otherwise determined by BMJ. You may use, download and print the article for any lawful, non-commercial purpose (including text and data mining) provided that all copyright notices and trade marks are retained.